



## **Emergency Access in NCIS**

Version 1



Document reference number:		Document developed by:	NCIS Office	
Revision number	Version 1	Document approved by	Grant Carroll	
Approval date	15/04/2019	Responsibility for implementation	NCIS Office	
Revision date	15/04/2021	Responsibility For review and audit	NCIS Office	

# **Document Revision History:**

Version #	Revised By	Reason	Created Date	Approver	Approval Date

#### Background

The user access and patient access rights are carefully configured in NCIS to ensure compliance with all data privacy and governance policies.

However, it is recognised that there may be occasions where a patient record may require user access outside of these governance policies in an emergency or for specific clinical reasons.

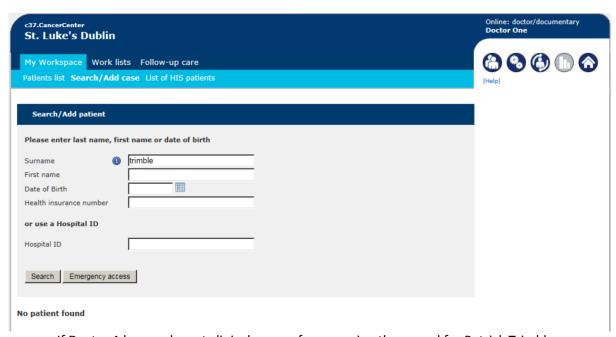
An "Emergency Access" function has been developed which enables users access patient records who are not within the normal cohort of patients that the user can access. In typical circumstances, users can access NCIS records for all patients who are

- 1. NCIS patients in the hospital or hospitals for which the user has access rights to.
- 2. Patients who are NCIS patients in another hospital but for whom a linked PAS record exists in the users' hospital.

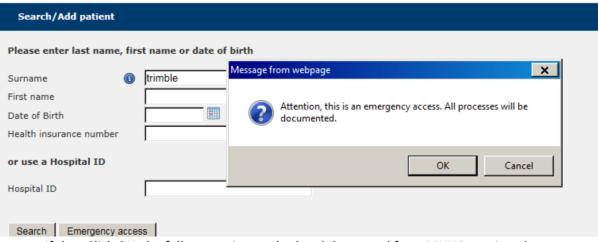
Emergency Access will facilitate user access to a patient record outside the user hospital or patient cohort. An audit trail of all Emergency Access searches is available on the system.

#### **Emergency Access Search**

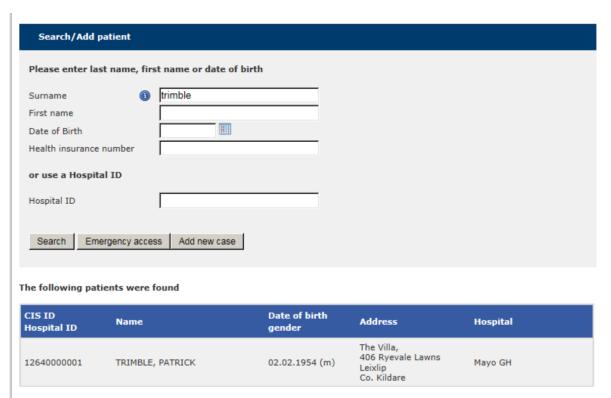
- If a user searches for a patient who is not a patient of their hospital, the search result will show "No Patient Found"
- In this example, the user doctor 1 has only access to patients who have records from St Luke's on NCIS or in the MPI.
- The patient Patrick Trimble is a patient in Mayo General Hospital, but has no record in St Luke's PAS and therefore no linked MPI record. The user Doctor 1 should not be able to retrieve the record for Patrick Trimble with a normal Search.



- If Doctor 1 has a relevant clinical reason for accessing the record for Patrick Trimble, they can click on Emergency Access.
- The user will be warned that they are using Emergency Access and that the search is documented.



• If they Click OK, the full system is searched and the record from MUH is retrieved

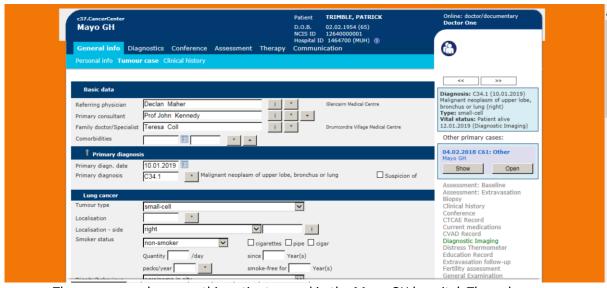


• If the user selects the patient record, the option to open an existing case or create a new case is presented.

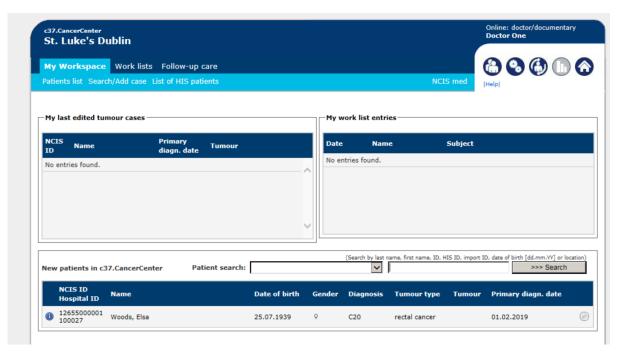


If Open Case is selected, the user is redirected to the Tumour Case in Mayo GH

• The background colour of the screen changes indicating to the user that they are using the system in an extraordinary manner.



 The user can only access this patient record in the Mayo GH hospital. The only navigation option they have is the "My Workspace" button which brings them directly back to St Luke's Hospital



### **Auditing Emergency Access**

The Emergency Access functionality is automatically audited on the system. The Audit can be reviewed by an administrator.

Go to Settings → User → Emergency Access



• The details of all Emergency Access are displayed